



Overview

Standard cleaning nozzles, with 35° rear jets.







Characteristics

Front jet available upon request.

Technical Specifications

Inlet	1/2" M	1/2" F	3/4" F	1" F
Ø x L (mm)	28 x 50	28 x 46	35 x 50	48 x 65
Weight (gr)	120	95	170	460
Jet angle	35°	35°	35°	35°
Front Jet	M6	M6	M6	M6
Maximum Pressure (bar)	300	300	300	250
Flow (lt/min)	50-170	50-170	60-230	70-260
Working DN (mm)	50-200	50-200	60-200	100-300

Items

	Part Number	Description
	5520.20	1/2" M CELLINA NOZZLE
	5520.30	1/2" F CELLINA NOZZLE
	5520.60	3/4" F CELLINA NOZZLE
	5520.70	1" F CELLINA NOZZLE